





Content Overview

AUDIOMETRY	
eAUDIO USB	04
MIDDLE EAR ANALYSIS	
eTYMP ^{USB}	08
EVOKED POTENTIALS	
eABR ^{USB}	12
OTOACOUSTIC EMISSIONS	
eOAE ^{USB}	16
AudioBox	20
AudioControl	21
eDM	22



eAUDIOUSB

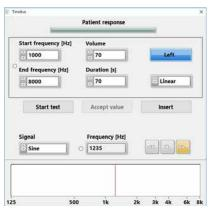
The new dimension for computer pure tone and speech audiometry

The **eAUDIO**^{USB} is a modern computer based audiometry system designed for daily work. Based on state of the art electronics the **eAUDIO**^{USB} creates new standards in 2 channel audiometry.

Standardised diagrams are integrated into a clearly structured interface to ensure optimal use of the system.

- Air conductor:
 - Radioear DD65 V2
 - 125 8000 Hz
 - -10 ... 120 dB nHL
 - Sennheiser HDA 300
 - 125 16000 Hz
 - -10 ... 110 dB nHL
- Bone conductor:B81 (up to 85 dB nHL)

- 3 active freefield channels
- 2 line out channels
- Microphone in and out
- 2 line in
- Patient response
- grandiose design allows
 wall or desk mounting
- USB 2.0





- Test signals:Manual, continuous and pulsing
- Masking signals:
 narrow band noise, white noise, SSN
- Threshold exceeding tests:

SISI test

Lüscher - Zwislocki test

Langenbeck test

Stenger test


Fowler test

- Multiple speech tests possible
- Automatic calibration function

- Speech in noise
- Age-depended normative values
- Tinnitus tone selector up to 16 KHz / Tinnitus masking
- Overlay function for all test
- use of different transducers possible
- compatible with Windows 11



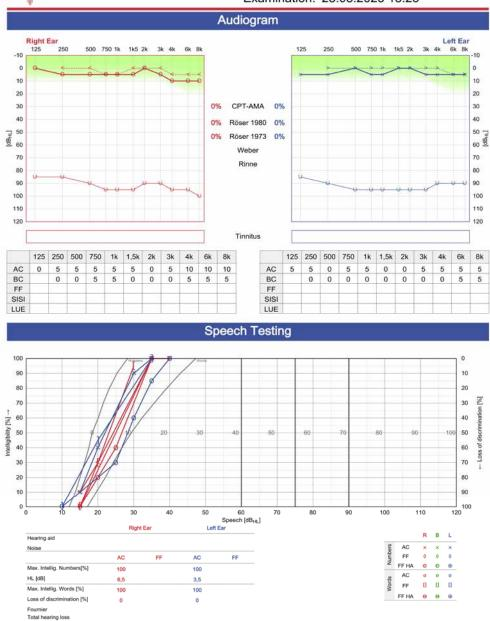
eAUDIO^{USB} is available as a diagnostic and clinical version.







Patient: All_Tests Show (1)
Date of birth (age): 11.11.1988 (34)
Examination: 23.08.2023 18:23



Examiner:



23.08.2023 18:25 Version: 2.0.17

All BioMed Jena products are developed and produced in Jena, Germany





eTYMP^{USB}

Middle Ear Analyzer

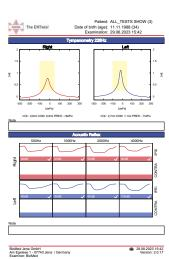
The **eTYMP**^{USB} is a computer based middle ear analyzer for practical routine and clinical applications.

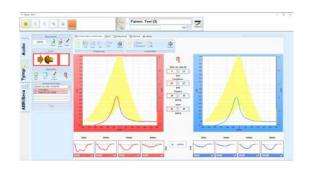
The **eTYMP**^{USB}- offers the possibility to create user-defined test protocols by combining different tests from the test battery into one test flow. For instance you can create a simple screening procedure and a more in-depth evaluation.

The device is characterized by its compact, functional and attractive design.

- Tympanometry with 226 Hz (standard), 678 Hz, 800 Hz (by request) and 1000 Hz
- Acoustic reflex threshold testing ipsilateral, contralateral, freefield* and nonacoustic*
- Reflex decay testing ipsilateral and contralateral
- Eustachian tube function (ETF) testing with intact and perforated tymp. membran
- Triggered measurement of acoustic reflex caused by direct stimulation of the cochlear implant (CI)
- Free scientific test mode
- Automatic altitude correction for exact admittance values
- All relevant calibration values are stored in the probe
- Robust acoustic reflex detection

- Small and lightweight probe, easy to clean
- Various trigger functionality over decoupled input and output.
- Contineous measurement
- Easy and Expertmode
- USB 2.0








Software - eAUDIOUSB

The heart of the device beats in the computer. As a part of **eAUDIO** software all functions can be easily accessed. The device can be controlled manually or in a complete time saving automatic mode. With the **eAUDIO**^{USB}, **eABR**^{USB} and **eOAE** a modern diagnostic center can be build and all relevant data be seen at a glance. The **eAUDIO** software is integrated in the **eDM** - Diagnostic Manager.

FREE ONLINE UPDATE OF THE SOFTWARE!



9

Admittance Measurements

• Probe tone frequencies: 226 Hz, 678 Hz, 1000 Hz +/- 1%

(800 Hz @ 75 dB on request)

• Probe tone intensities: 85, 80, 75 dB SPL +/-3dB.

• THD+N: Less then 4% (acoustical measured)

• Pressure range: +400 ... -600 daPa.

• Pressure accuracy: +/-5% oder 10 daPa

• Compliance range: 0.1 ... 6.0 ml (8.0 ml on request)

Compliance accuracy +/-5% oder 0.1 ml
 Pump velocity: 100-400 daPa/sec.
 Pump control: Automatic/manual

• Compliance unit: Equivalent air volume [ml]

or mmho

Number of curves:
 1 per page, overwriting

• LED function: Six colors and blinking LED shows current

device and probe state

Acoustic reflex

• IPSI pure tone: 500,1000, 2000 und 4000 Hz +/- 3%

• IPSI intensity: Max. 110 dBHL +/- 3dB

• CONTRA-pure tone: 500,1000, 2000 und 4000 Hz +/- 3% + user

defined stimulus

• CONTRA intensity: Max. 120 dBHL +/- 3dB

• CONTRA head phone: DD45 Contra

• THD+N: Less then 5% (acoustical measured)

Min. intensity: 40 dBHL

• Measurement: Automatic or manual

• Automatic test: 5 dB/10 dB steps per frequency

• Manual test: unlimited curves per frequency and ear

• Stimulus Duration: 0.4..1.5 seconds (Reflexdecay 60s)

Eustachian Tube Function

• Perforated ear drum: Active and passive tube opening (valsalva

maneuver)

• Intact ear drum: Williams test (3 curves per ear)

General

• Size (LxHxW): 310mmx105mmx250mm

• Weight: ca. 1500 g

• Probe Weight: 4g

• Power consumption: max. 20 W

• Interface: Isolated USB 2.0

• Test types: Tympanometry, Acoustic Reflex Threshold,

Reflex Decay, Eustachian Tube Function

(intact and perforated)

• CONTRA output: 6,35 mm

• Trigger input: 3,5 mm, optocoupler 5KV, Ifd=5-20 mA

intern limited

• Trigger output: 3,5 mm, optocoupler 5KV, open collector

• Environmental: 10°C...40°C, max. 90% Humidty

• Standards: DIN EN 60645-5

DIN EN 60601-1

DII LI 00001-1

EWG 93/42 EEC





eABR^{USB}

2 channel modul for measuring not only auditory evoked potentials

The **eABR**^{USB} – small like a remote control- is the mobile full routine device for acoustic evoked potentials.

The **eABR**^{USB} combines newest state of the art electronics with an easy to use interface. This ensure best results in routine and clinical use.

Auditory evoked potentials

Vestibular evoked myogenic potentials (c- and oVEMP)


The **eABR**^{USB} has hardware encoded head and in ear phones. The device automatically selects the right calibration values. With the ability to create custom test protocols, the routine is simplified.

The **eABR**^{USB} also has an vestibular modul for c- and oVEMP testing*.

*optional

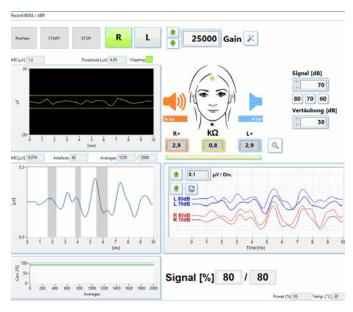
- AC-Phones:
 Radioear DD 45 shielded
 Radioear IP 30 Bera
- Click, Burst, Chirp
- Click: Pos., Neg. Alt.
- Masking: Noise
- ADC: 2 Kanal 24 Bit, 48KHz
- CMR > 130 dB @ 50 Hz/60HZ
- Up to 10.000 Sweeps
- USB 2.0 bus powered
- EN 60645-7:2010
- Compatible with Windows 11

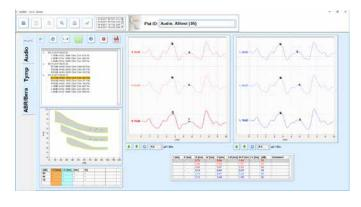
- Automated assistance functions:
 - Automatic electrode impedance control
 - Automatic gain control (AGC)
 - Automatic artefact rejection
 - Automatic stop function
- 24 Bit conversation
- Free definable protocols
 e.g. Treshhold-BERA
- c- and oVEMP*
- easy to use curve handling
- automated coupler detection
- Automatic PDF Export
- Lifetime free online software update
- * Optional














All BioMed Jena products are developed and produced in Jena, Germany.





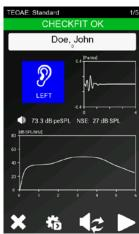
eOAE

Hand held TEOAE+DPOAE device

When an acoustic signal hits the auditory system, the inner ear sends back a very quiet sound, the otoacoustic emissions. A distinction is made between transitory otoacoustic emissions (TEOAE) and distorsively produced otoacoustic emissions (DPOAE).

Both TEOAE and DPOAE can be measured with the **eOAE** device. A special screening mode is implemented for performing screening examinations on newborns.







TEOAE

User defineable stop criteria
4 adjustable profiles
Display as time graph or
frequency diagram
All parameters at a glance

DPOAE

4 adjustable profiles

Display as DP-Gramm and Table

Screening

Method TEOAE/DPOAE
Clear result presentation

- Easy cleaning of the probe parts
- Good disinfectability through touch screen
- Optional printer available
- Clear measurement data management also on the device
- QWERTZ keyboard for convenient data input on the device
- Capacity for 10.000 tests
- Full integration into the eDM -Diagnostic Manager
- Easy charging via docking station
- PC Software for remote operation
- complies with DIN EN 60645-6

Device specifications

Samplerate: 48 KHz

• ADC resolution: 24 Bit

• Display: 5" touch display

Weight: 320 gramm

• Battery: 3880 mAh, 400 tests min.

Head phone output for masking

Dimensions: 141x97x27 mm

Optional printer

Type: thermal printer

• Paper width: 57,5 mm

• Resolution: 8 p/mm, 384 p/line

Probe specifications

Type: TEOAE and DPOAE

Stimulus:

TEOAE: nonlinear Clicks

DPOAE: pure tone f1:f2 = 1:1,2

Frequency range:


TEOAE 1-4 KHz

DPOAE: 0.5-12 KHz

Level:

TEOAE 40-90 dB peSPL DPOAE 40-70 dB SPL

• Probe cable length: 1,5 m





AudioBox

4 to 6 channel free field amplifier

The **AudioBox** is a modern computer controlled free field amplifier for connecting up to 6 passive speakers. The 6 output channels can be assigned to 4 input channels. Each input channel can be individually calibrated with up to 50 positions (125 Hz, 250 Hz etc.).

Furthermore, the device has, on customer request, 6 signal channels with which an event can be displayed.

The **AudioBox** can be used to extend a conventional audiometer for lateralisation analysis or pediatric audiometry.

Technical specification

- 4 Inputs max. 5 V
- 6 Outputs with 100 W each
- Isolated USB 2.0 interface
- API for C/C++, C#, Delphi, Labview
- Windows software
- medical power supply




AudioControl

The special keyboard for Audiometry

This special keyboard was developed for an ergonomic Audiometry operation. With 2 sliders the volume levels of tone and masking can be controlled. 16 touch buttons ensure absolutely silent operation.

This keyboard works with **eAUDIO**USB software.

For OEM applications the keyboard can easily integrated via a HID Joystick interface.



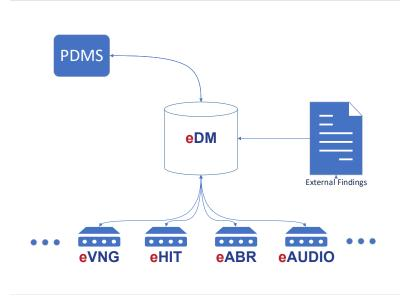
eDM

Diagnostic Manager

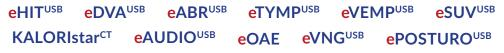
The **eDM** makes the daily work more efficient and easy at the same time.

The **eDM** is the optimal solution for measuring, visualizing, managing and storing ENT data, acquired by BioMed Jena devices.

All different tests can be easily accessed. To optimize the workflow a measurement schedule for each patient can be ceated. Also the **eDM** is able to import PDF documents from other sources.



Remote support as simple as possible - start the remote control software "Anydesk" directly from **eDM**.





Feature highlight of eDM - Diagnostic Manager

One software for all BioMed Jena devices

- Only one patient database
- Easy and quick data preview
- Configurable overview for all measurements
- Easy data administration (one for all)
- External PDF import / Automatic PDF export
- User profiles with independent settings for each user



MEASUREMENT SCHEDULE



EASY IMPORT OF EXTERNAL FILES

Network support

- Create measurement schedule for every patient
- No storage limits Firebird database
- No workplace licence
- GDT interface included, HL7 on request



1997	Founded by Prof. DrIng. Lutz Herrmann and Dipl. Ing. René Schüler
1998	Start of the vertigo diagnostic line as an OEM developer and manufactory
2004	Production start of the own brand: the "e" line with the eVNG
2008	First VNG system with USB 2.0 and 100 Frames/s binocularly data acquisition ${\rm eVNG^{\tiny USB}}$
from 2011	Full solution of vestibular diagnostics with all products: eHIT ^{USB} , KALORIstar, eVEMP ^{USB} and KALORIstarlet
2015	ePOSTURO, eDVA ^{USB} and manual pendula test
2016	eMANAGER, eFRENZEL ^{USB} , eAUDIO ^{USB} and eABR ^{USB}
2017	eTYMP ^{USB} and move to new location "Am Egelsee 1" in Jena
2018	Redesign of our famous Airirrigator KALORIstar Arctic
2019	Development of the eEMG data logger and signal processor
2020	Further Development of the KALORIstar to KALORIstar ^{CT}
2021	Release of the eDM and eOAE
2022/2023	Development of new AABR/ABR module for eOAE



Publishing Information

BioMed Jena GmbH

Am Egelsee 1 07743 Jena Germany

Fon.: +49 3641 356900 Fax: +49 3641 356909 Mail: info@biomed-jena.de

Version en 2.05 (07.02.2024)

Commercial Register: HRB 206517 Jena Tax ID: DE 189270976 CEO: Dipl.-Ing. René Schüler

Responsible for content as per §6 MDStV: Dipl.-Ing. René Schüler







BioMed Jena GmbH

Am Egelsee 1 07743 Jena Germany

Fon.: +49 3641 356900 Fax: +49 3641 356909 Mail: info@biomed-jena.de